Product Manual



Amazfit GTR 2e A2023

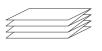
01 Package Contents





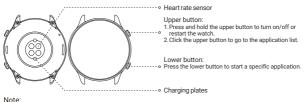


Charging base × 1



Instruction Manual × 1

02 About the Watch



03 Pairing the Watch

- Scan the QR code on the Instruction Manual with your mobile phone to download the app to your mobile phone. You can also download the latest version of App from the Google Play Store or Apple App store.
- 2. Open the APP, register an account and log in.
- Follow the steps in the app to pair your watch correctly.Once pairing is complete, the watch will display the correct time.
- 4. You can set the other watch functions as needed.



Download Zepp App

- Note:

 1. For a better user experience, please use the most recent version of the app.
- 2. The operating system needs to be Android 5.0, iOS 10.0, or above.

 3. Do not pair the watch directly using your mobile phone's Bluetooth. Follow the steps in the

app to pair your watch correctly.

04 Charging the Watch

- Connect the watch's charging cable to a power adapter or a computer's USB port.
- Put the watch into the charging base. Pay attention to the direction and position of the watch, and make sure that the metal contacts on the back of the watch fit closely with the charging base.
- 3. When charging starts, the watch screen displays the charging progress.

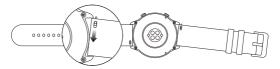
Note:

- Please use the charging base that comes with the watch.
 Make sure that the charging base is dry before charging.
- 2. Please use a 1A or above power adapter.



05 Disassembly and Assembly of the Watch Strap

Please refer to the illustrations to disassemble or assemble the watch strap.



Note:

Once the strap is assembled, pull the strap properly to ensure it is installed successfully.

06 Wearing the Watch

- 1. Wear the watch strap not too tightly or too loosely, and leave enough space for the skin to breathe. This makes you feel comfortable and allows the sensor to function.
- 2. When measuring blood oxygen saturation, wear the watch correctly. Avoid wearing the watch on the wrist joint, keep your arm flat, maintain comfortable (appropriately tight) fitting between the watch and the skin of your wrist, and keep your arm still throughout the measurement
- process. When affected by external factors (arm sag, arm sway, arm hair, tattoo, etc.), the measurement result may be inaccurate or the measurement may fail and provide no output. 3. We recommend that you tighten the watch strap during exercise and loosen it afterwards.

07 Basic Parameters

Product model: A2023 Input: 5V d.c. 500mA MAX Bluetooth version: BLE V5.0 BLE output power: <5 dBm Bluetooth frequency: 2400–2483.5 MHz
Water resistance rating: 5 ATM
Operating temperature: 0°C to 45°C

View product certification information on the watch's Settings > System > Regulation page.

Device requirements: Devices installed with Android 5.0 or iOS 10.0 or above OS versions



The Bluetooth® word mark and logos are registered trademarks owned by Bluetooth SIG, Inc. and any use of such marks by Anhui Huami Information Technology Co., Ltd. is under license. Other trademarks and trade names are those of their respective owners.

08 Regulatory Notice

This device complies with part 15 of the FCC Rules. Operation is subject to the following two conditions:

 this device may not cause harmful interference, and
 this device must accept any interference received, including interference that may cause undesired operation.

FCC ID: 2AC8UA2023

Any changes or modifications that are not expressly approved by the party responsible for the compliance may void the user's authority to operate the device.

Note: This equipment has been tested and found to comply with the limits for a Class B digital device, pursuant to part 15 of the FCC Rules. These limits are designed to provide reasonable protection against harmful interference in a residential installation. This equipment generates, uses and can radiate radio frequency energy and, if not installed and used in accordance with the instructions, may cause harmful interference to radio communications. However, there is no guarantee that interference will not occur in a particular installation. If this equipment does

cause harmful interference to radio or television reception, which can be determined by turning the equipment off and on, the user is encouraged to try to correct the interference by one or

more of the following measures:

- -Reorient or relocate the receiving antenna.
- -Increase the separation between the equipment and receiver.
- -Connect the equipment into an outlet on a circuit different from that to which the
- -Consult the dealer or an experienced radio/TV technician for help.

The device has been evaluated to meet general RF exposure requirement. The device can be used in portable exposure condition without restriction.







This device contains licence-exempt transmitter(s)/receiver(s) that comply with Innovation, Science and Economic Development Canada's licence-exempt RSS(s). Operation is subject to the following two conditions: This device may not cause interference.

(2) This device must accept any interference, including interference that may cause undesired operation of the device. IC: 21806-A2023 CAN ICES-3(B)/NMB-3(B) Le présent appareil est conforme aux CNR d'Industrie Canada applicables aux appareils radioexempts de licence. L'exploitation est autorisée aux deux conditions suivantes :

(1) l'appareil ne doit pas produire de brouillage, et

(2) l'utilisateur de l'appareil doit accepter tout brouillage radioélectrique subi, même si le

brouillage est susceptible d'en compromettre le fonctionnement.

Under Industry Canada regulations, this radio transmitter may only operate using an antenna of a type and maximum (or lesser) gain approved for the transmitter by Industry Canada. To reduce potential radio interference to other users, the antenna type and its gain should be so chosen that the equivalent isotropically radiated power (e.i.r.p.) is not more than that necessary for successful communication Conformément à la réglementation d'Industrie Canada, le présent émetteur radio peut fonctionner avec une antenne d'un type et d'un gain maximal (ou inférieur) approuvé pour l'émetteur par Industrie Canada. Dans le but de réduire les risques de brouillage radioélectrique à l'intention des autres utilisateurs, il faut choisir le type d'antenne et son gain de sorte que la puissance isotrope rayonnée équivalente (p.i.r.e.) ne dépasse pas l'intensité nécessaire à l'établissement d'une communication satisfaisante.

09 Disposal and Recycling Information

and conditions of such collection points.



All products bearing this symbol are waste electrical and electronic equipment (WEEE as in directive 2012/19/EU) which should not be mixed with unsorted household waste. Instead, you should protect human health and the environment by handing over your waste equipment to a designated collection point for the recycling of waste electrical and electronic equipment, appointed by the government or local authorities. Correct disposal and recycling will help prevent potential negative consequences to the environment and human health. Please contact the

installer or local authorities for more information about the location as well as terms

10 Certifications and Safety Approvals



Hereby, Anhui Huami Information Technology Co., Ltd. declares that the radio device type A2023 is in compliance with Directive 2014/53/EU. The full text of the

EU declaration of conformity is available at the following internet address: https://support.amazfit.com/en/ For more regulatory information and product certification/compliance logos

related to Amazfit GTR 2e, please go to Regulatory on your Amazfit GTR 2e.

11 Battery Safety 1. This device is equipped with a built-in battery that cannot be removed or replaced. Do not

disassemble or modify the battery by yourself. 2. Disposal of a battery into fire or a hot oven, or mechanically crushing or cutting of a battery.

that can result in an explosion.

3. Leaving a battery in an extremely high temperature surrounding environment that can result in an explosion or the leakage of flammable liquid or gas. 4. A battery subjected to extremely low air pressure that may result in an explosion or the

leakage of flammable liquid or gas.

12 Safety Notice

discontinue use and consult your doctor.

- Do not allow children or pets to bite or swallow the product or its accessories, as this may cause injury.
- Do not place this product under excessively high or low temperatures, which may cause the product to catch fire or explode.
- product to catch fire or explode.

 3. Do not place this product near heat sources or open flame, such as ovens and electric heaters.
- heaters.

 4. Some people may experience allergic skin reactions to plastics, leathers, fibers, and other materials, and symptoms such as redness, swelling, and inflammation will occur after long-term contact with this product's components. If you experience such symptoms, please

- Do not use unauthorized or incompatible power adapters, chargers, or data cables, which may
 damage the watch and accessories, or cause fire, explosion, or other hazards.
 The radio waves generated by this product may affect the normal operation of implanted
- 6. The radio waves generated by this product may arrect the normal operation of hispianistic medical devices or personal medical devices, such as pacemakers and hearing aids. If you use any such medical devices, consult the manufacturer for relevant usage restrictions.
 7. Do not dispose of this device or its accessories as ordinary household waste. Please comply

with local regulations for the disposal of this device and its accessories, and support

recycling.

13 Repair and Maintenance

staining.

1. Avoid using detergents such as soap, hand sanitizer, bath foam, or lotion for cleaning to prevent chemical residues from irritating the skin, corroding the device, or degrading the water resistance of the device 2. After wearing the device while bathing (for devices that support bathing), swimming (for

devices that support swimming), or sweating, please promptly clean and dry the device. 3. The leather strap is not waterproof. Avoid getting the strap wet, as this may shorten its

service life. 4. When using light-colored watch straps, avoid contact with dark clothing to prevent color

- Do not wear your watch during snorkeling, showers, hot springs, saunas (steam rooms), diving, underwater diving, water skiing, and other activities involving high-speed water currents.
 Do not place the device in direct sunlight for long periods. Excessively high or low ambient
- temperature may cause device failure.

 7. Handle with care during transportation. Keep the device dry and away from humidity.

14 Troubleshooting

Please check the FAO on the website: https://support.amazfit.com/en.

15 Warranty and Return Policy

The Amazfit Limited Warranty covers Amazfit products against manufacturing defects beginning on the original purchase date. The warranty period is 12 months or another specified period as the applicable consumer laws in the consumer's country of purchase require. Our warranty is in addition to rights provided by applicable consumer laws.

Official website: en.amazfit.com Support: support.amazfit.com

Importer: Beryko s.r.o. Na Roudné 1162/76, 301 00 Plzeň www.beryko.cz